

PAINTING BY NUMBERS TECHNIQUE

How to create a masterpiece with your own hands

COLLECTION 🦂 D' ART





Collection D'Art is a well-known for its quality and exceptional designs brand.

Continue a tradition of the brand we would like you to join us in a discovery of trendy and fancy craft: paint by numbers.

As always we offer you the best in the class only: attractive and very detailed designs created with love by our designers; high quality kits' materials and easy to follow technique.

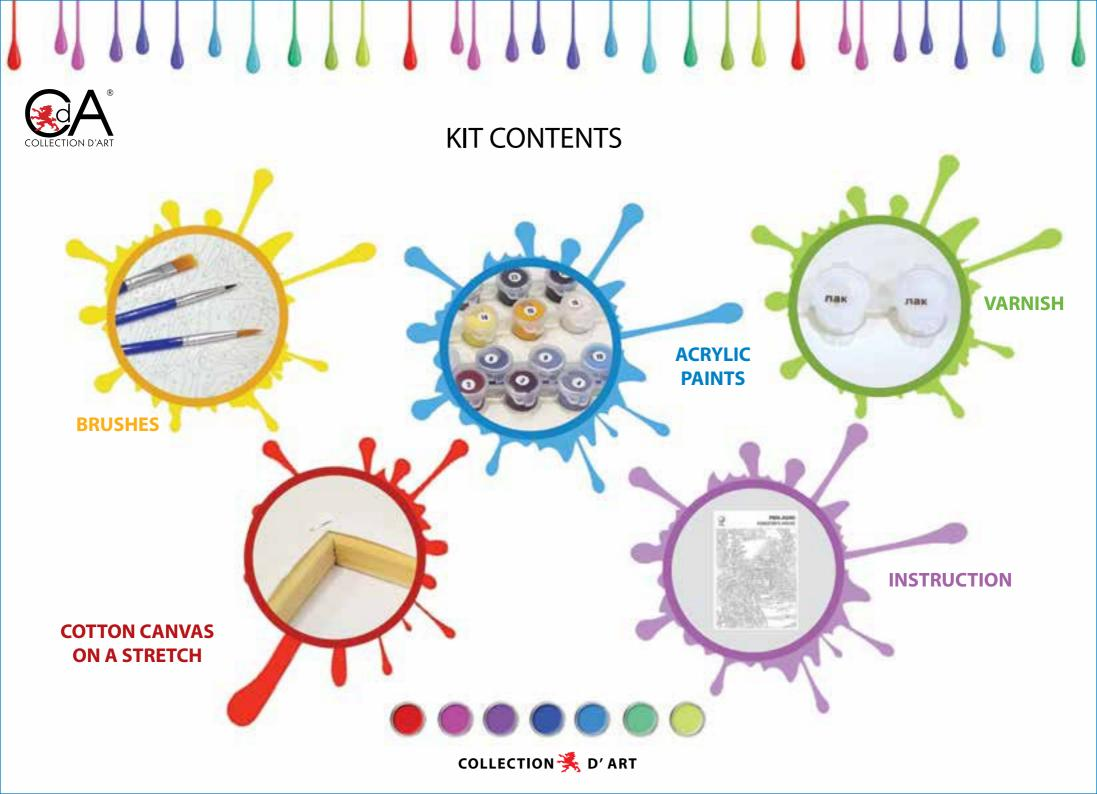
Enjoy and join us!





Kit includes:

- New ultra-modern canvas with an unrivalled gallery stretch. Has the highest sensitivity to a brush movement, so your paints will look realistic;
- Wooden stretcher made of dried wood, guaranteeing preservation its original form for long years;
- Eco-friendly and safe water-based acrylic paints in individually numbered plastic cans. Every paint number corresponds to the number of the plot on the canvas, which needs to be painted over. These high viscosity paints do not spread on the canvas and have good hiding power;
- Set of 3 brushes made of high-quality stretch nylon. They simplify and speed up the work process;
- Simple chart for colouring;
- Step by step instructions in 9 languages;
- Glossy protective varnish.





INSTRUCTION IN 9 LANGUAGES



YOU are holding a unique kit for creative work!

Painting by numbers is a relaxing and fascinating hobby.

The quick and easy technique lets even a beginner become an artist. The only you need is to choose a paint's colour and match it to the corresponding number on the canvas. Welcome to the magical world!


The kits are packed in fancy gift boxes and include all the necessary items and materials for the self-creation of a pictorial masterpiece.





With Collection D'Art paint by number kits everyone can express their individuality and creativity! Involve your loved ones and have a fun together!

ENJOY YOUR CREATIVITY!



If you are taking your first steps in drawing pictures by numbers, it is better to follow the instruction accurately

- it is attached to each kit.

When drawing, hold the brush the way you used to hold a pen – this is the easiest and most convenient way.

So that you do not get tired and the result is delicate, the hand must have support.


To begin with, master the usual flakes - try to paint each fragment as evenly as possible, smoothly moving the brush from left to right, spreading the paint in a uniform layer thickness and without protruding from contours.


Apply the paint with thick flakes twice where you want to make it more visible.

When painting on canvas, a beautiful texture is created – the canvas is slightly rough to the touch, covered with a special primer and stretched over a stretcher.

Each area is numbered and corresponds to the number on the paint can.















PBN-A075
Summer clouds

PBN-A112
Taiga waterfall










PBN-H118

Little mushroom picker


PBN-H098











PBN-A084 Coastal town



PBN-A111



PBN-A143 White sail

White swans









PBN-A150
Poppy coast




PBN-B129
Country bouquet



PBN-A152
Seaside hills







PBN-A144
Noon in Tuscany



PBN-H063
To walk



PBN-B128












PBN-B025

Poppies in a vase

PBN-B132

Warm autumn











PBN-B081
Oriental garden

PBN-B127
Superb peonies













Garden basket



PBN-H112
Pink lake



PBN-H086
Freshness of spring







PBN-H149
Mom's love



PBN-H154



PBN-H123
Little loris








PBN-J047
Journey to Palermo

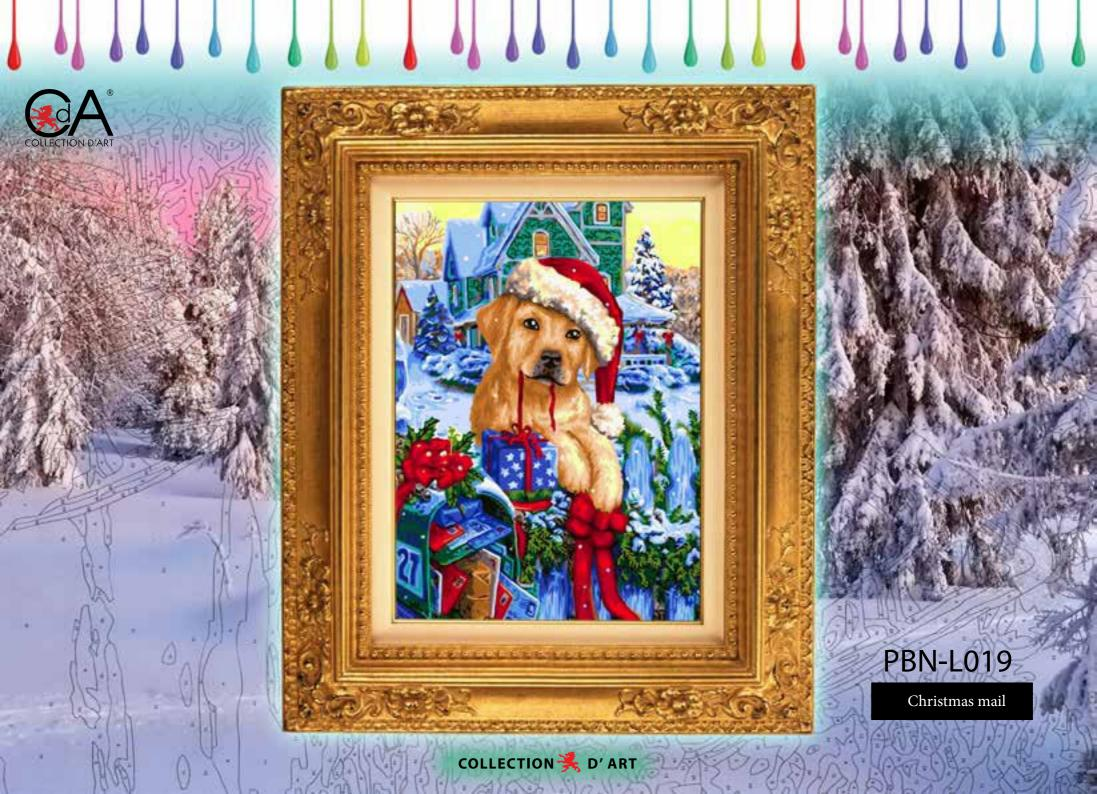


PBN-J050 London, I love you!



PBN-L034
Christmas Eve











PBN-A070

House in the mountains





RTO Baltic Ltd.

Punane str. 50, Tallinn, 13619, Estonia

Tel: +372 621 2828, +372 584 40567

e-mail: rto@rto.ee; info@collectiondart.eu

www.facebook.com/rtoworldwide

www.facebook.com/CollectiondArt.Official

https://www.instagram.com/rto_official_international

https://www.instagram.com/collection_dart